

Brilliant Imaging.

Crystal clear optics provide vivid projections up to 75ft. (22m) away! With 75W of power supplied by an external driver, the Image Spot HO LED projector features an incredible amount of light output from its versatile and compact design.

Image Spot HO is available in warm white (3000K) and cool white (5500K) models, and its multiple mounting options and IP65 rating make it easy to install in any environment.

Four specifiable beam optics make the Image Spot HO the go-to solution for demanding gobo or spotlight applications, including museums, themed environment, and hospitality venues.



KEY FEATURES

- A high quality LED array, driven at 75 watts, for bright and long-lasting gobo projections
- 10°, 19°, 25° or 30° beam optics provide superb image uniformity and fringe-free shadows
- •IP65 rating allows for indoor or outdoor applications
- External driver accepts universal line voltage input for operation anywhere around the globe
- DMX with RDM, 0-10V, onboard potentiometer and other dimming options available through specifiable external driver
- Passive cooling for silent operation
- Accepts Rosco Image Spot Gobos and Permacolor Dichroic Glass Color Filters



SPECIFICATIONS

Luminaire

Input Voltage: Minimum 39VDC (from external driver)

Power Consumption: 75 Watts at maximum output

Color Temp. Options: 5500K or 3000K

CRI: 5500K Model: 80

3000K Model: 95

5500K Model: 2900 lumens estimated Output:

3000K Model: 1600 lumens estimated

Lumen Maintenance: 50,000 hours at 45°C (LM-79-08)

Power Connection: 6.5 ft (2m) hybrid data/mains cable

(IP65)

Dimming: Provided through external driver

Dimensions: Image Spot HO (including yoke):

8.9 in x 4.8 in x 6.8 in

(228mm x 123mm x 172.5mm)

Yoke center hole: 5/8" diameter (16mm)

Weight: Image Spot HO: 4.4lbs (2kg)

Image Spot HO with external driver:

5.9lbs (2.7kg)

-13° to 104° F (-25° to 40° C) Operating Temp.:

Humidity: 0 - 95% non-condensing

Anodized Aluminum Extrusion Housing:

Approvals: ETL / UL Standards #62368-1 and

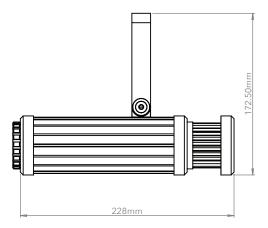
#60950-22

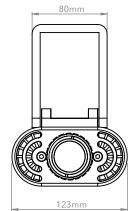
cETL / CSA C22.2 #62368-1 and

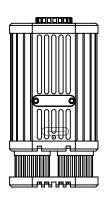
#6095-22

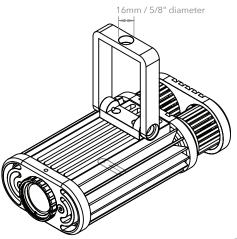
CE

IP65 Rated (outdoor use)

















EXTERNAL DRIVER SPECIFICATIONS

Image Spot HO Driver, Dimmable, DMX

Power Input: 90-305 VAC

AC Current Input: 0.8A max @ 120Vac & Full Load;

0.4A max @ 220Vac & Full Load

Power factor: PF_0.98/120VAC, PF_0.97/220VAC,

PF_0.92/277VAC (full load)

Output: 1400mA, 32-71VDC

Efficiency: 87%

Dimensions: 5.16 x 2.66 x 1.32" (body)

(131 x 67.5 x 33.5mm)

6.22 x 2.66 x 1.32" (endcaps included)

(158 x 67.5 x 33.5mm)

Weight: 1.4lbs (.65kg)

Power/Data Connections: Unterminated leads 12 in. (30cm),

Dimming wire 10 in. (26cm)

Approvals: Compliant with Safety Extra

Low Voltage (SELV) standard.

IP rating: IP67

Dimming range: 10%~100%

Dimming control: DMX (RDM compatible)

Channels: 1



EXTERNAL DRIVER SPECIFICATIONS

3-in-1, DALI, and Onboard Potentiometer Drivers

Power Input: 100-305 VAC

AC Current Input: 0.7A / 115VAC, 0.45A / 230VAC,

0.38A/277VA

Power factor: PF_0.97/115VAC, PF_0.95/230VAC,

PF_0.92/277VAC (full load)

Output: 1400mA, 27-54VDC

Efficiency: 90%

Dimensions: $7 \text{ in } \times 2.5 \text{ in } \times 1.4 \text{ in}$

(180mm x 63mm x 35.5 mm)

₩ IP65 IP67 🕝 ເ 📆 us 🚜 🕸 [] [@ CB(€ K

Weight: 1.5lbs (.68kg)

Power/Data Connections: Unterminated leads 12 in. (30cm)

Approvals: Compliant with Safety Extra Low Voltage

(SELV) standard.



IP rating: IP65

Dimming range: 8~100%

Dimming control: 0-10VDC - 10V PWM Signal - 10K Resistance

Image Spot HO Driver, Dimmable, DALI

IP rating: IP67

Dimming range: 8~100%

Dimming control: DALI Control Technology

Channels: 1

Image Spot HO Driver, Dimmable, Onboard Potentiometer

IP rating: IP65

Dimming range: 8~100%

Dimming control: Onboard Potentiometer



Specification Order Codes

UNIT Image Spot HO	3 - 3000K 5 - 5500K O - Custom*	Finish B - Black O - Custom RAL*	Dimmable Driver X - DMX O - Onboard 3 - 3-in-1 Control** D - DALI	Mounting F - Full Yoke L - Floor Mount W - Wall Mount C - Ceiling Mount P - Pole Mount	Lens T - 10 degree 1 - 19 degree 2 - 25 degree 3 - 30 degree N - No Lens	Optional Accessory K - Lens Cover Kit N - N/A
Example:	3	В	3 —	F —	т	. N
	HO-3B3FTN =), 3000K, Black, 3	3-in-1 Dimmable Driv	ver, Full Yoke, 10 degree	Lens, with no additio	nal accessories.	
		or finish are available v t.Management@Rosc	vith minimum order quant o.com	ity, price difference an	d longer lead tim	e. For more
	Bie Birrei provide		nd resistance dimming co			
Name:				Date	:	

Company Name:

WWW.ROSCO.COM

Project:



Image Spot® HO Accessories				
Item Code	Description			
296 00001 0013	Image Spot OPTI-FLECS Filter Pack			
296 00001 0052	Image Spot Lens Cover Kit			
296 00001 0012	Image Spot Safety Cable, 3ft (1m)			
296 00000 5101	Rosco Pole Mount Accessory - Black			
296 00000 5102	Rosco Pole Mount Accessory - White			
296 00000 5003	24" Stainless Steel Strap Rosco Pole Mount Kit - 3-Pack			
296 00000 5104	Rosco Wall Mount Accessory - Black			
296 00000 5105	Rosco Wall Mount Accessory - White			

Image Spot Gobos & Permacolor Filters

For optimum image quality and performance, use Rosco Image Spot Gobos and Permacolor Filters, which feature custom bezels enable a secure fit inside the Image Spot gobo cassette.

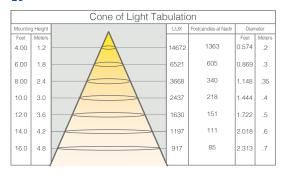
Image Spot® HO Gobos					
Item Code	Description				
Standard Gobos					
XXXXX-SPOT	Image Spot Standard Gobo				
	XXXXX = The five digit standard gobo number				
Custom Gobos					
250 72101 SPOT	Image Spot Custom Steel Gobo				
260 CUSBW OSPO	Image Spot Custom B&W Glass Gobo				
260 CUS1C OSPO	Image Spot Custom One-Color Glass Gobo				
260 CUS2C OSPO	Image Spot Custom Two-Color Glass Gobo				
260 CUSMC OSPO	Image Spot Custom Multi-Color Glass Gobo				

Permacolor [™] Dichroic Filters					
Item Code	Description				
XXXXX-SPOT	Image Spot Permacolor Dichroic Glass Filter XXXX = the four digit color number (includes bezel to fit inside gobo cassette)				

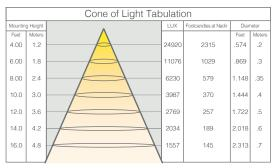
Photometrics



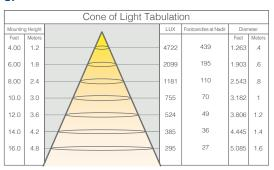
PHOTOMETRIC DATA FOR 3000K 10°



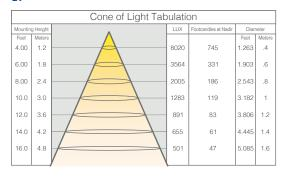
PHOTOMETRIC DATA FOR 5500K 10°



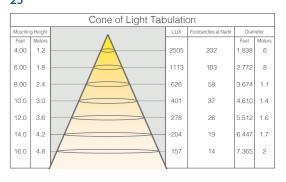
PHOTOMETRIC DATA FOR 3000K 19°



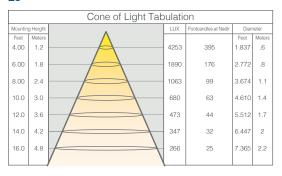
PHOTOMETRIC DATA FOR 5500K



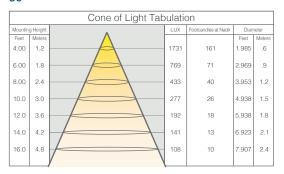
PHOTOMETRIC DATA FOR 3000K 25°



PHOTOMETRIC DATA FOR 5500K



PHOTOMETRIC DATA FOR 3000K 30°



PHOTOMETRIC DATA FOR 5500K 30°

